TOP TEN REASONS YOU NEED A FOREMOST DUAL **ROTARY RIG IN YOUR FLEET!**

Since 1979, Foremost's Dual Rotary drills have delivered on the promise of better performance. They continue to make significant contributions to the productivity and profitability of operators worldwide. For a growing number of contractors, there's simply no better way to drill. Consider these top DR features:

- contamination. Because the DR can drill without fluids, the not sacrifice pullback capability. ability to detect water in low-flow formations is improved.
- drilling ability, the DR can be configured for a variety of you might once have considered off-limits. Its flexibility drilling methods including mud, reverse circulation, and allows you to expand into new applications. Knowing that
- **5.** Straight Holes: The rotation of the casing by the lower bidding on projects. drive results in a very straight hole. This minimizes stress on casing and casing welds, and eases the task of installing screens and pumps in water well applications. It also makes today that holds its value better than a Foremost DR. foundation piles.
- 4. Basin Extraction: The lower drive is equally effective resale potential provides an added level of comfort and at pulling back casing; thereby simplifying the process of financial security for those who might consider investing exposing a well screen or abandoning a well.
- tools. The drill string can be equipped with down-the-hole Rotary rigs are backed by the considerable product and hammer, roller cone, or drag bit.
- convenient dumping or monitoring point. This is a useful proof of customer satisfaction. feature when drilling at homeowner sites or when cuttings must be contained for environmental or safety reasons

- 1. Exceptional Overburden Performance: Foremost DR /. Ease of Maintenance: Foremost DR rigs feature a drills have been proven repeatedly in some of the toughest directly connected hydraulic feed system - which means unconsolidated overburden formations, including sand, no chains, sheaves, or sprockets to maintain. This type gravel, glacial till, and boulders. The DR method minimizes of feed system generates zero load on the mast crown, the likelihood of loss circulation and aquifer cross- permitting a simple and lightweight mast design that does
- 8. Reduced Operational Risk: The DR's overburden 2. Open-Hole Versatility: In addition to its overburden drilling capability gives you the confidence to go into areas you have the right equipment to get the hole down the first time will help reduce the risk to your company when
 - 9. Resale Value: There is arguably no drill on the market used inventory scarce. Demand for used DR drills remains strong, and consequently, prices favour the seller. Excellent in a Foremost Dual Rotary drill.
- 5. Conventional Tools: Foremost DR drills utilize conventional 10. Foremost Technical Support: Foremost Dual field technicians, and one of the largest engineering **O.** Control of Discharge: Cuttings are diverted through departments in the industry. Foremost is committed to the discharge swivel and can be directed to a safe and providing superior customer support. Repeat sales are

SPECS & PERFORMANCE

		DR-12		DR-24		DR-24HD	DR-40
TOP DRIVE							
Stroke		25 ft (7.62 m)		26 ft (7.92 m)		26 ft (7.92 m)	29 ft (8.84 m)
Hoist Speed	Up	177 ft/min (54		122 ft/min (37		78 ft/min (24 m/min)	78 ft/min (24m/min)
Hoist Capacity	Pullback	40,000 lbs (1		60,000 lbs (2)		84,000 lbs (38100 kg)	84,000 lbs (38100 kg)
Torque (stall) Standard Option	Pulldown	12,000lbs (54 10,000 ft-lbs		20,000 lbs (90 10,000 ft-lbs (25,900 lbs (11800 kg) 14,000 ft-lbs (13,500 Nm)	25,900 lbs (11800 kg) 22,000 ft-lbs (30000 Nm)
Rotation Speed Standard Option		0 - 125 rpm	(15,500 NIII)	0 - 125 rpm	13,500 NIII)	0 - 90 rpm	0 - 42 rpm
Rotation Speed Standard Option		0 - 125 rpili		0 - 125 fpiii		0 - 90 fpfff	0 - 42 Ipili
Torque (stall) Upgraded Option	14,000 ft-lbs (13,500 Nm)		(13.500 Nm)	14,000 ft-lbs (13,500 Nm) 0 - 90 rpm			
Rotation Speed Upgraded Option		0 - 90 rpm					
LOWER DRIVE							
Stroke			12 ft (3.66 m)			12 ft (3.66 m)	12 ft (3.66 m)
Hoist Capacity	Pullback	42,400 lbs (19200 kg)		12 ft (3.66 m) 75,400 lbs (34200 kg)		117,000 lbs (53000 kg)	75,400 lbs (34200 kg)
	Pulldown	18,500 lbs (8		33,000 lbs (15		42,400 lbs (19200 kg)	33,000 lbs (15000 kg)
Torque			os (56500 Nm)		bs (112000 Nm)		3,000,000 in-lbs (339000 Nm)
Rotation Speed		0 - 13 rpm		0 - 21 rpm		0 - 6 rpm	0 - 5 rpm
Max. Casing Diameter		12" (305 mm))	24" (609.6 mr	n)	24" (609.6 mm)	40" (1016 mm)
COMPRESSOR							
Air Flow	900 cfm (25.5 m3/min)			900-1150 cfm (25.5 m3/min)			1150 cfm (32.6 m3/min)
Pressure		350 psi (24.1 bar)		350 psi (24.1 bar)		350 psi (24.1 bar)	
Engine Power		525 hp (391 k	W)		525 hp (391 kW)		600 hp (447 kW)
DIMENSIONS							
Length	37 ft (11.28 m))	38 ft 9 in (11.81 m)			41 ft 11 in (12.77 m)
Height		13 ft (3.96 m)		13 ft 6 in (4.11 m)		13 ft 6 in (4.11 m)	
Width		8 ft (2.44 m)		8 ft (2.44 m)		9 ft 6 in (2.90 m)	
Weight		51,600 lbs (2	3500 kg)		56,000 - 72,000	lbs (25400 - 32650 kg)	105,000 lbs (47600 kg)
JIB BOOM WINCH							
Wire Rope Length	140 ft (42.67 m)			140 ft (42.67 m)			120 ft (36.58 m)
Wire Rope Diameter	1/2" (12.70 mm)			1/2" (12.70 mm)			5/8" (15.88 mm)
Line Pull on Bare Drum		6,000 lbs (2720 kg)		6,000 lbs (2720 kg)			12,000 lbs (5400 kg)
Line Speed on Full Drum		100 ft/min (3	U m/min)	100 ft/min (30 m/min)		175 ft/min (53 m/min)	
WATER & FOAM INJECTION							
Capacity		12 gpm (45 l/min)		12 - 25 gpm (45 - 75 l/min) 20 gpm (75 l/min) 600 psi (41.4 bar)		25 gpm (75 I/min)	
Pressure	600 psi (41.4 bar		bar)			600 psi (41.4 bar)	
			DR-24XHD		DD-4	40XHD	DR-40SHD
TOP DRIVE			-R-2-7/110		DR-		-A-40011D
Stroke			29 ft (8.8 m)		29 ft	(8.8 m)	29 ft (8.8 m)
Hoist Speed		Up	115 ft/min (35 m/	min)		/min (35 m/min)	115 ft/min (35 m/min)
Hoist Capacity		Pullback	130,000 lbs (589			00 lbs (58967 kg)	130,000 lbs (58967 kg)
		Pulldown	30,000 lbs (1360			00 lbs (13600 kg)	30,000 lbs (13600 kg)
Torque (stall)			22,000 ft-lbs (29	9,828 Nm)		00 ft-lbs (29,828 Nm)	22,000 ft-lbs (29,828 Nm)
Rotation Speed			85 rpm		85 rp	om	85 rpm
							Spindle Thru Hole = 6"
LOWER DRIVE							
Stroke			12 ft (3.66 m)			ft (3.66 m)	16 ft (4.87 m)
Hoist Capacity		Pullback	117,000 lbs (5300			00 lbs (53000 kg)	117,000 lbs (53000kg)
_		Pulldown	42,400 lbs (1920			00 lbs (19200 kg)	F 000 000 : II
Torque			2,500,000 in-lbs	(282,462 Nm)	3,000	0,000 in-lbs (339,000 Nm)	5,000,000 in-lbs (564,924 Nm)
Rotation Speed			0 - 6 rpm		0 - 5	rnm	0 - 6 rpm
Max. Casing Diameter			24" (609.6 mm)			rpm 1016 mm)	0 - 6 rpm 40" (1016 mm)
ian. casing Diameter			27 (UUJ.U IIIII)		40 (TOTO THITT)	70 (1010 HHII)

350/500 psi (24.1/34.5 bar) 800 hp (596 kW)

10 ft 6 in (3 2 m)

1/2" (12.70 mm) 8,000 lbs (3628 kg)

350/500 psi (24.1/34.5 bar) 800 hp (596 kW)

13 ft 6 in (4.1 m)

12 ft (3.7m) 120.000 lbs (54.431 k

1/2" (12.70 mm) 8,000 lbs (3628 kg)

Performance specifications are theoretical maximums. Actual performance may vary:

1225 64 Avenue NE, Calgary, Alberta, Canada 1.403.295.5800 (Worldwide) 1.800.661.9190 (Toll Free Canada/U.S.A.) sales@foremost.ca • www.foremost.ca



55 ft 4 in (16.8 m)

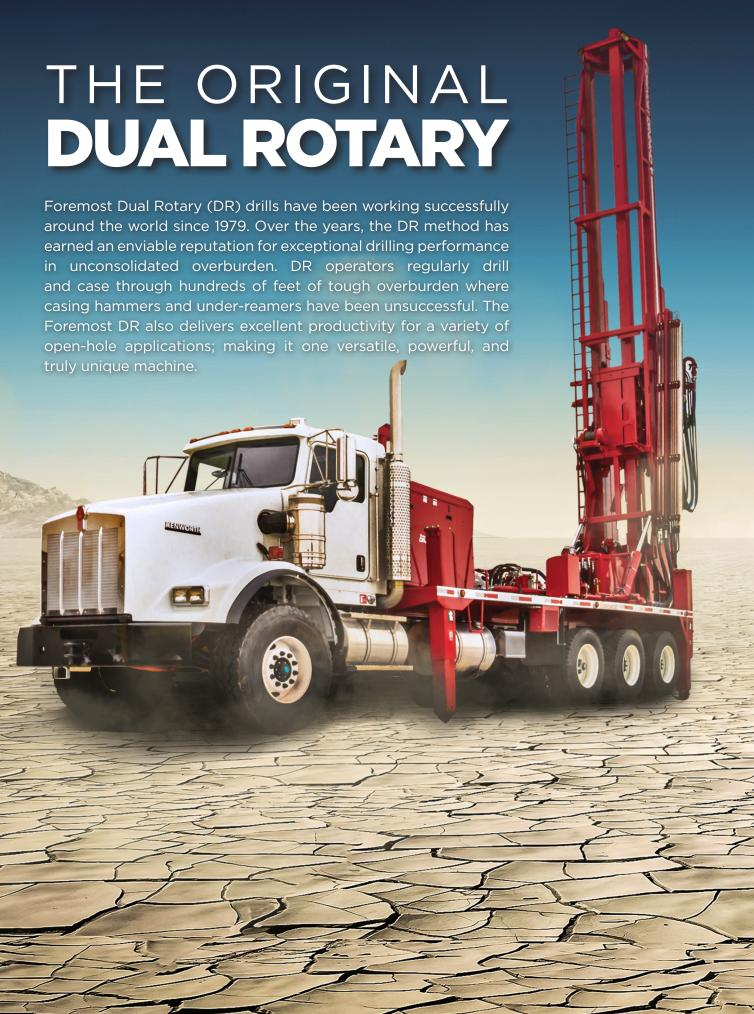
14 ft 4 in (4.4 m)

12 ft (3.6 m)





DUAL ROTARY DRILLS • PRODUCT OVERVIEW



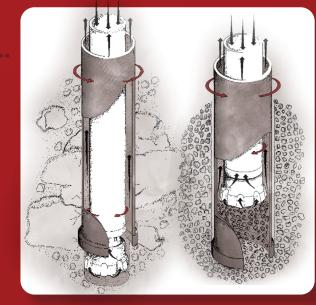
BETTER PRODUCTIVITY THROUGH BETTER TECHNOLOGY

Foremost Dual Rotary drills feature a unique lower rotary drive that is used to advance steel casing through unconsolidated overburden, such as sand, gravel, glacial till, and boulders. Pullback, pulldown, and rotational forces are effectively transmitted to the casing via high-strength steel jaws with carbide inserts.

An independent rotary top drive simultaneously handles a drill string equipped with a down-the-hole hammer, drag bit, or roller cone bit. Cuttings are typically evacuated with air, but Foremost DR drills can also be configured with pumps for mud or flooded reverse circulation drilling.

The top and lower drives feed independently, meaning that the bit position can vary relative to the bottom of the casing. Once the desired casing depth has been achieved, the DR continues drilling open-hole like a conventional top drive drill. With a Foremost DR drill, there is no need to trip out or change tools when transitioning to open-hole drilling.

NORMAL BIT POSITION In most situations, the drill bit is advanced flush with or slightly ahead of the casing shoe for best penetration rates.



BIT POSITION IN HEAVING FORMATION

In heaving formations, the casing is advanced ahead of the drill bit to create a plug in the casing. This allows drilling to continue in a controlled fashion. This method is also recommended where sample accuracy is important, as it helps to minimize crosscontamination of cuttings.

AVAILABLE MODELS



The DR-12 is a light, yet powerful PTO rig popular among domestic water well contractors drilling in moderate to severe overburden. It will handle casing up to 12" (305 mm) in diameter, and has been field tested to depths beyond 550 ft (168 m) for a typical 6" (152 mm) cased well. The DR-12 is available with an optional pipe tub, single pipe loader arm and telescopic casing jib. The configuration accommodates diverse site conditions.



The DR-24 will set casing up to 24" (610 mm) in diameter. This model is commonly used for domestic and municipal wells, and construction applications such as foundation piling projects and holes for hydraulic elevator jacks. The DR-24 is available in PTO or deck engine configurations and can be mounted on a truck, trailer or self-propelled tracked carrier. Available in a stock tandem (pictured above) or tridem configuration.



The DR-24HD ('heavy-duty') features a heavy-duty gear-driven lower drive, which generates two and a half times the torque of the standard DR-24. The DR-24HD is also configured with a heavy-duty mast to withstand the additional torque and larger hoist cylinders for increased pullback capabilities. The DR-24HD is most commonly used in deep, large diameter applications such as municipal/industrial wells and mine de-watering.



The DR-40 handles casing up to 40" (1,000 mm) in diameter. The DR-40 excels in large diameter construction and industrial water well applications. Standard configurations include tracked undercarriage or crane carrier with deck engine and on-board air

AVAILABLE MODELS



The DR-24XHD features the DR-24HD lower drive with increased top drive torque and pullback capability. The DR-24XHD is also configured with an angle package, with the ability to drill on an angle from 0-45 degrees. The DR-24XHD excels in deep hole waterwell and mine dewatering applications.



Building on the technology behind the DR-24XHD, the DR-40XHD features the DR-40 lower drive with increased pullback capability. The DR-40XHD can also be configured with an angle package, with the ability to drill on an angle from 0-45 degrees. The DR-40XHD excels in deep hole large diameter waterwell and construction applications.



Foremost's first fully electric drill features a remote console for operator safety. The DR-40SHD features a brand new 40" lower drive with increased capacity and improved chucking system. Utilizing the flexibility to drill anywhere from vertical to horizontal angles, the DR-40SHD can used in a wide variety of applications including de-salination projects and deep hole water

CRANE LEAD SYSTEM & DECK KIT



For some applications, the Foremost DR Drill may not be suitable on a traditional chassis. All the versatility of the Foremost Dual Rotary Drill can be mounted on virtually any non-standard North American Chassis (pictured top-right), or installed and mounted onto crane leads (pictured top-left).

OVERVIEW OF DR FEATURES

Since acquiring the Dual Rotary technology from Barber Industries in 1993, Foremost has continually updated, refined and expanded the DR line with the goal of enhancing its functionality and extending its range of applications. Today, Foremost offers several DR models, each packed with features that deliver heightened safety, productivity, and profitability across a variety of drilling activities.





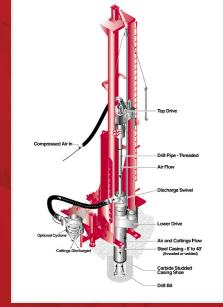


casing via a set of three carbide inserts. I.D. is flush with the casing I.D. so that and exit through the discharge swivel Casing jaws are available for all common there is no reduction in the bore hole attached to the top of the casing. The









ower rotary casing drive is used as a breakout and spinner wrench for drill pipe joints, drill bits, and threaded casing

closed loop hydraulic system is used for the lower casing rotator. Variable displacement pumps are used for all other hydraulic systems.

The hoist feed is direct by hydraulic cylinder; no cables, sheaves, chains, or sprockets are used in the hoist system.

Truck, trailer, crane carrier, or self-propelled track carrier.

RC drilling package, sandline winch, mud pumps, hydraulic welder, and cyclone separator.

DRILLING PENETRATION RATES (BASED ON INDEPENDENT THIRD-PARTY OBSERVATIONS)

	FOREMOST DR	CONVENTIONAL AIR ROTARY	AUGER	CABLE TOOL	
Drilling Speed (1)					
Sand and Gravel	20 - 40 min	45 - 90 min	30 - 60 min	1 - 4 hrs	
Till	30 - 60 min	45 - 90 min	30 - 120 min	2 - 8 hrs	
Rock	30 - 90 min	30 - 90 min	N/A	N/A	
Casing Integrity	Excellent	Moderate - Poor	N/A	Moderate	
Split Spoon Sampling Ability	Moderate - Poor	Poor - None (3)	Excellent	Good	
Cross-Contamination Prevention	Good - Excellent	Moderate - Poor	Moderate - Poor	Moderate - Poor	
Versatility	Excellent	Good (3)	Moderate - Excellent	Poor	
Air	Yes	Yes	(3)	No	
Mud	Yes	Yes	(3)	(3)	
Water	Yes	Yes	(3)	Yes	
Other Advantages/	 Casing removal simplified Controlled discharge sampling Good casing seat in bed- 	Poor casing seat by juttering and drive shoe removal	Mobile rig for tough access	Rig simplicity	

(1) Drilling speed shown represents average time required to drill and install 20 feet over a 100 foot well depth. (2) N/A denotes Not Applicable (3) Rig type dependent. Reprinted with the permission of the National Ground Water Association. Copyright 1988